

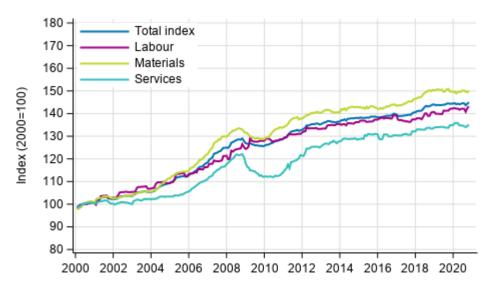
Building cost index

2020, October

Building costs rose by 0.5 per cent in October year-on-year Errors have been detected in the release. The data has been corrected 2 December 2020.

According to Statistics Finland, building costs rose by 0.5 per cent in October 2020 from one year back. Labour costs rose by 0.8 per cent, prices of materials by 0.3 per cent, and those of services by 0.1 per cent compared to one year earlier.

Long term development of the Building Cost Index



Source: Statistics Finland

From September to October, the total index of building costs rose by 0.5 per cent. Labour costs, prices of materials and services rose by 0.5 per cent from the previous month.

Building cost index 2015=100, October 2020

Professional construction of new buildings		Weights	Index	Monthly change, %	Annual change, %
Total index		1000	104.8	0.5	0.5
By type of cost	Labour inputs	400	104.8	0.5	0.8
	Materials	510	105.1	0.5	0.3
	Services	90	103.3	0.5	0.1
By purpose of use	Residential building	440	104.9	0.5	0.3
	Other building construction	560	104.7	0.5	0.6

Contents

Tables	
Appendix tables	
Appendix table 1. Input indices 2015=100, October 2020.	4
Appendix table 2. Residential building 2015=100, October 2020	5
Figures	
Appendix figures	
Appendix figure 1. Input indices 2015=100, largest annual changes, per cent	6
Appendix figure 2. Index clause sub-indices P 2000=100	6

Appendix tables

Appendix table 1. Input indices 2015=100, October 2020

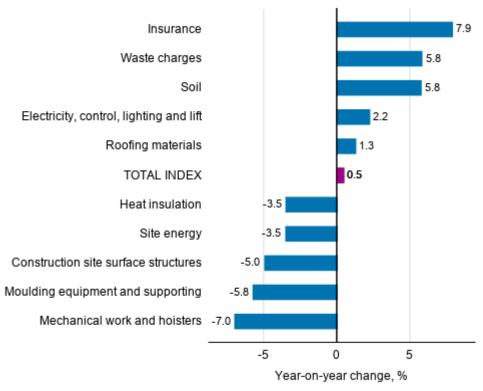
Input heading	Weights	Index	Monthly change, %	Annual change, %
0 TOTAL INDEX		104.8	0.5	0.5
01 LABOUR		104.8	0.5	0.8
02 MATERIALS		105.1	0.5	0.3
02.1 AREA		100.5	0.6	2.7
02.1.1 Soil	28.9	107.6	0.7	5.8
02.1.2 Construction site surface structures	13.0	84.8	0.3	-5.0
02.2 HOUSE	242.1	104.2	1.0	-0.7
02.2.1 Concrete, bricks and blocks	37.8	102.2	0.2	-0.1
02.2.2 Precast concrete units	54.4	106.6	1.1	-2.0
02.2.3 Steel structures	17.3	108.5	-0.7	-0.7
02.2.4 Timber		108.2	0.7	0.9
02.2.5 Heat insulation	22.4	95.5	3.0	-3.5
02.2.6 Windows and doors	59.8	102.0	1.9	-0.3
02.2.7 Roofing materials	14.4	107.8	-0.5	1.3
02.3 FACILITIES	93.3	107.3	-0.3	-0.1
02.3.1 Interior structures	15.9	103.6	0.0	-0.6
02.3.2 Surface materials	41.2	107.2	0.0	0.4
02.3.3 Fixtures, taps and household appliances	36.2	109.0	-0.7	-0.3
02.4 TECHNICAL SYSTEMS	132.7	106.5	0.0	1.5
02.4.1 Heat, water and sewer	21.4	109.0	-0.7	-0.3
02.4.2 Ventilation	28.0	104.7	0.0	0.1
02.4.3 Electricity, control, lighting and lift	83.3	108.1	0.0	2.2
03 SERVICES	90.2	103.3	0.5	0.1
03.1 SITE AND FIXTURE SERVICES	76.7	102.7	0.5	-0.3
03.1.1 Transport	27.1	106.8	-1.0	-0.2
03.1.2 Mechanical work and hoisters	9.0	90.5	0.8	-7.0
03.1.3 Site facilities, scaffolding and weather protection	21.0	97.0	4.1	0.4
03.1.4 Moulding equipment and supporting	1.5	90.9	-2.2	-5.8
03.1.5 Waste charges		117.6	0.0	5.8
03.1.6 Site energy		99.9	-1.8	-3.5
03.2 OTHER SERVICES		106.5	0.0	2.6
03.2.1 Insurance		111.4	0.1	7.9
03.2.2 Connection charges	9.0	104.0	0.0	-0.0

Appendix table 2. Residential building 2015=100, October 2020

	Weights	Index	Monthly change, %	Annual change, %
0 Total index of residential building		106.1	0.5	0.6
01 New building of residential buildings	400	104.9	0.5	0.3
01.1 Detached house		104.5	0.5	0.4
01.2 Block of flats	250	105.1	0.5	0.3
02 Renovation building of residential buildings	600	106.9	0.4	0.8
02.1 Dwelling repairs of residential buildings	240	108.0	0.0	0.8
02.2 Building repairs of residential buildings	360	106.2	0.7	0.8
02.2.1 Building repairs of detached houses	180	107.1	0.7	0.8
02.2.2 Building repairs of blocks of flats	180	105.3	0.7	0.9

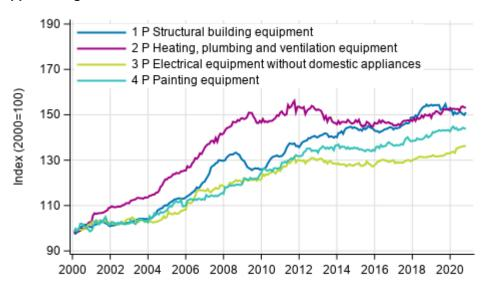
Appendix figures

Appendix figure 1. Input indices 2015=100, largest annual changes, per cent



Source: Statistics Finland

Appendix figure 2. Index clause sub-indices P 2000=100



Source: Statistics Finland



Suomen virallinen tilasto Finlands officiella statistik Official Statistics of Finland

Prices and Costs 2020

Inquiries

Liina Arhosalo 029 551 3612 Merja Järvinen 029 551 2458 Head of Department in charge: Hannele Orjala

info@stat.fi www.stat.fi

Source: Building cost index, Statistics Finland