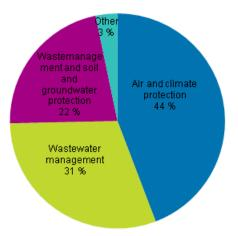
Statistics Finland

Suomen virallinen tilasto Finlands officiella statistik Official Statistics of Finland

Environmental protection expenditure in industry 2014

Environmental protection expenditure in industry EUR 850 in 2014

In 2014, industry invested EUR 266 million in environmental protection. The operating expenditure of environmental protection amounted to EUR 586 million. Of environmental investments, 44 per cent were directed to air protection and 31 per cent to water protection. Most environmental investments were made by energy supply, the chemical industry and the metal industry.



Environmental protection investments by target in 2014

Of all environmental investments in industry, EUR 118 million was directed to air protection. This sum includes investments for controlling various air emissions. However, excluded from the statistics are part of the measures that affect the reduction of greenhouse gases, as the statistics do not cover energy saving measures. EUR 81 million was invested in water protection and EUR 59 million in waste management and soil and groundwater protection.

Environmental protection expenditure in industry are comprised of investments and operating expenditure. Operating expenditure is operating and maintenance expenditure and other operating expenditure such as administration and research costs. Of operating and maintenance expenditure, 41 per cent was allocated to water protection, 35 per cent to waste management and soil protection and 24 per cent to air protection.

Contents

Tables

Appendix tables

Appendix table 1. Environmental protection investments by sector of industry, 1 000 €	4
Appendix table 2. Allocation of environmental protection investments, 1 000 €	4
Appendix table 3. Operating expenditure ¹ of environmental protection by sector of industry, 1 000 €	4
Appendix table 4. Allocation of operating and maintenance expenditure of environmental protection, 1 000 €	4

Figures

Appendix figures

Appendix figure 1. Allocation of environmental investments in industry	5	
Appendix figure 2. Operating expenditure of environmental protection in industry	5	

Appendix tables

	2011	2012	2013	2014
Energy and water supply	85 981	73 471	59 377	111 735
Chemical and mineral industry	67 308	58 952	55 987	47 131
Metal industry	45 619	71 548	40 107	44 347
Forest industry	13 471	41 530	37 955	21 049
Other industry	46 859	56 109	83 143	42 099
Total	259 240	301 613	276 571	266 360

Appendix table 1. Environmental protection investments by sector of industry, 1 000 €

Appendix table 2. Allocation of environmental protection investments, 1 000 €

	2011	2012	2013	2014
Air	132 514	135 602	109 615	117 751
Water	28 203	83 711	66 173	81 110
Waste	93 980	67 736	82 411	58 810
Other	4 541	14 562	18 370	8 688
Total	259 240	301 613	276 571	266 360

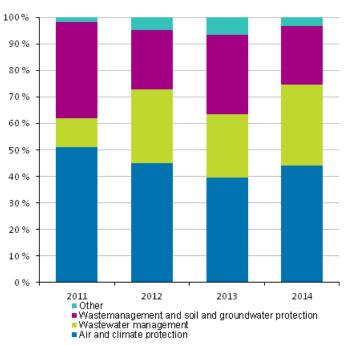
Appendix table 3. Operating expenditure¹ of environmental protection by sector of industry, 1 000 €

	2011	2012	2013	2014
Energy and water supply	70 472	52 639	96 841	96 736
Chemical and mineral industry	140 172	99 134	96 555	110 924
Metal industry	133 195	130 207	136 645	139 934
Forest industry	120 079	123 591	130 101	115 081
Other industry	153 007	153 641	147 796	123 174
Total	616 927	559 213	607 941	585 850
1) Operating expenditure of environmental protection include operating and maintenance expenditure and other operating expenditure				

Appendix table 4. Allocation of operating and maintenance expenditure of environmental protection, 1 000 €

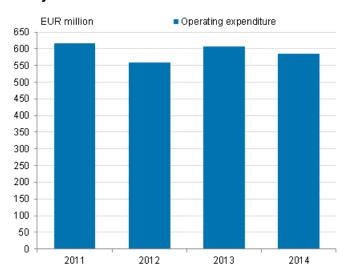
	2011	2012	2013	2014
Air	148 607	147 624	164 158	115 940
Water	195 295	210 020	181 910	200 129
Waste	174 648	146 547	171 377	172 923
Other	4 692	1 263	2 519	2 188
Total	523 243	505 456	519 965	491 179

Appendix figures



Appendix figure 1. Allocation of environmental investments in industry

Appendix figure 2. Operating expenditure of environmental protection in industry





Suomen virallinen tilasto Finlands officiella statistik Official Statistics of Finland

Environmental and Natural Recources 2016

Inquiries

Jukka Muukkonen029 551 3224Juuso Peltola029 551 2330Director in charge:Ville Vertanen

ymparisto.energia@stat.fi www.stat.fi Source: Environmental protection expenditure in industry 2014, Statistics Finland

Communication and Information Services, Statistics Finland tel. +358 29 551 2220 www.stat.fi

ISSN 1796-0479 = Official Statistics of Finland ISSN 2324-0539 (pdf)

Publication orders, Edita Publishing Oy tel. +358 20 450 05 www.editapublishing.fi